# Plaza Park

## 10,600 sq/ft Available For Lease Proven Retail Corridor in Chillicothe, Illinois

100' W X 106' D - DIVISIBLE IDEAL FOR RETAIL OR OFFICE - BASEMENT INCLUDED



























































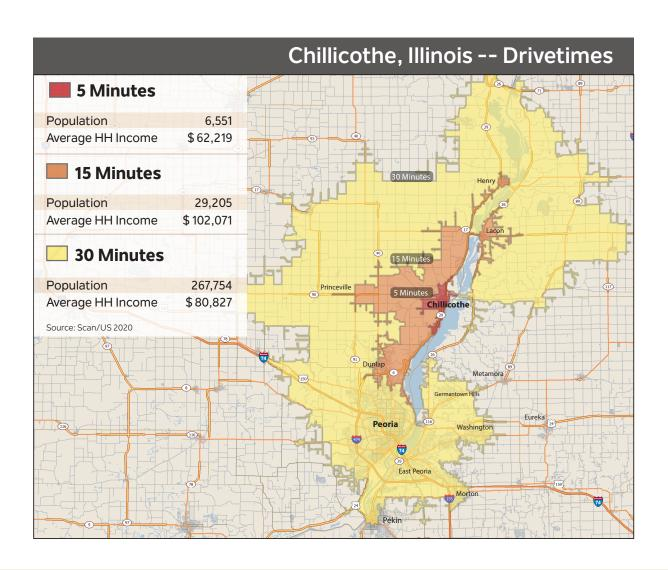


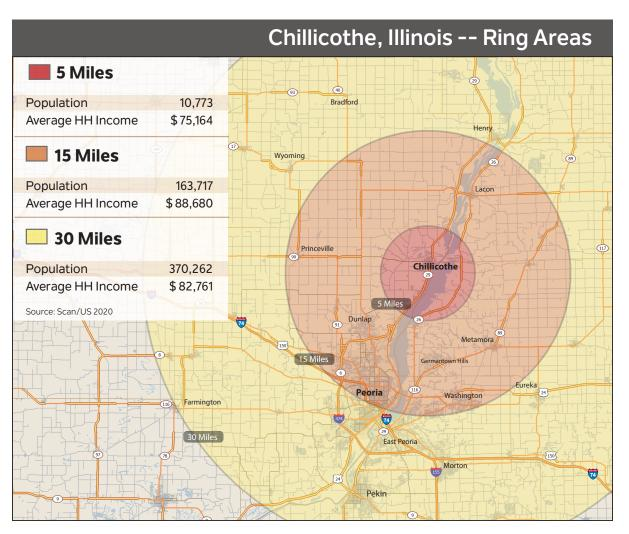




### **Drivetime & Ring Area Maps**

10,600 SQ/FT Available For Lease











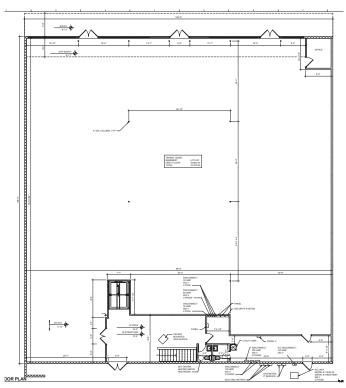




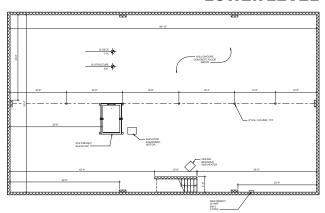




#### **MAIN FLOOR**



#### **LOWER LEVEL**



## **Space Plan / Site Plan**

10,600 SQ/FT Available For Lease

#### **SITE PLAN**

